

MADE

IN

USA

# Vertical-Lift MORSPEED™ **Drum Stackers**

## Lift and Stack an Upright Drum

- Stack a Drum up to 101" (257 cm) high
- Grips Top Rim of Steel, Plastic or Fiber Drum
- **Handles Upright Drum Only**
- You control the lifting height
- **Ergonomic Power-Lift Models**
- Capacity: 800 Lb. (363 kg)



Model 522 Stacks a Drum up to 101" (257 cm) high

up to 45" (114 cm) high


### Model 512 Stacks a Drum

#### **Handle Various Drums**

- Steel drum with closed head, or with removable top with clamp ring on and secured
- Rimmed plastic drum with non-removable top, or with lid on and secured
- Fiber drum with metal clamp ring closure secured
- Even works with straight walled or damaged drums
- Requires 24" (61 cm) minimum drum height, but will work with any diameter drum
- Requires 75 Lb. (34 kg) minimum drum weight to actuate jaws

Contact Morse for advice on suitability of unusual drums or rim shapes.

### **Ergonomic Power Lift Models**



MORSE Mfg. Co., Inc. Phone: (315) 437-8475 727 West Manlius Street

Fax: (315) 437-1029

P.O. Box 518 Email: info@morsedrum.com

**Battery Power Lift** 

Self contained battery


Separate charger is

included.

power-lift. Use valve to

raise and lower the drum.

MORSPEED 1500™ jaws handle virtually any rimmed drum... even a drum with straight wall or deformed ribs



Wide MORSPEED 1500™ jaws, are contoured to securely grasp drum rim. Encased mechanism provides precise, reliable, automatic drum gripping.

#### **Option**



Belt Kit Option # 2523-P puts a shock absorbent surface in front of the steel backrest of the MORSPEED 1500 ™ to protect the finish on your drum. It is easy to install using 4 bolts provided.

East Syracuse, NY 13057-0518 Website: morsedrum.com

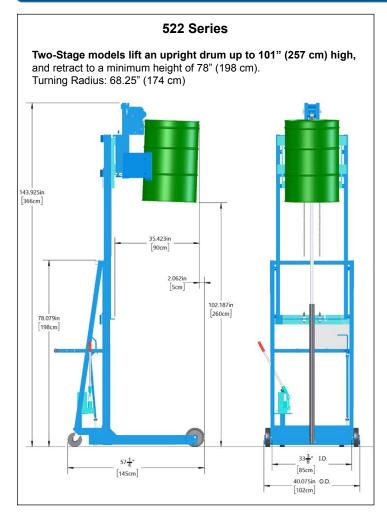


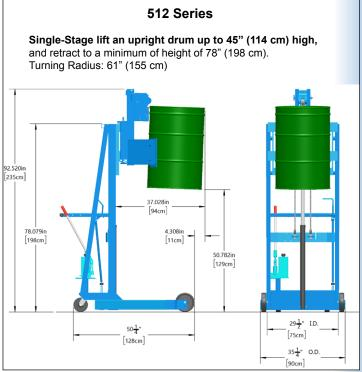
# Vertical-Lift *MORSPEED*™ Drum Stackers

Model Numbers						Export Crate		
Model #	Maximum Lift Height	Lift Function	Motor Control	Domestic Ship Weight	Domestic Ship Dimensions	Crate #	Crate Dimensions	Crate Weight
512	45" (114 cm)	Manual Hand Pump	N/A	625 Lb. (283 kg)	L74" x W48" H83" (188 x 122 x 211 cm)	3004X-P	L63" x W46" x H85" (160 x 117 x 216 cm)	330 Lb. (150 kg)
512-120		AC Motor *	Switch, Cord, Plug	620 Lb. (281 kg)				
512-124		Air Motor, Vane Type	On/Off Valve	606 Lb. (275 kg)				
512-125		12V DC **	Built-in	610 Lb. (277 kg)				
522	101" (257 cm)	Manual Hand Pump	N/A	825 Lb. (374 kg)	L74" x W48" H82" (188 x 122 x 208 cm)	3735X-P	L68" x W47" x H87" (173 x 119 x 221 cm)	330 Lb. (150 kg)
522-120		AC Motor *	Switch, Cord, Plug	820 Lb. (372 kg)				
522-124		Air Motor, Vane Type	On/Off Valve	785 Lb. (356 kg)				
522-125		12V DC **	Built-in	810 Lb. (367 kg)				

<sup>\*</sup> Standard AC motors are TEFC, 1HP for 115V AC, 60Hz.

#### **Dimensions**





<sup>\*\* 12</sup>V DC power includes battery and 110V AC charger.