

Lever Chain Hoist

3/4 to 10 US Ton Capacity

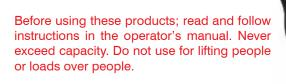
3/4 to 9 Metric ton Capacity

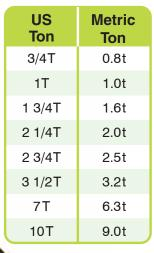
FEATURES

- Dual rated with more choices of capacity.
- Hook blocks are bolted allowing easy disassembly for complete hook inspection.
- Lightweight and durable all steel construction with powder coated finish and plated external components to resist corrosion.
- Premium USA Made Grade 80 Zinc plated alloy load chain.
- Self adjusting double pawl disc type mechanical load brake insures positive load control.
- Horseshoe chain guard allows operation in any orientation.
- Optional Overload Protection is a one directional clutch that will only slip in the lift direction.
- Meets: ASME/ANSI B3O.21, OSHA, NASA-STD-8719.9 and EU Directives: 98/37/EC.
- ► ATEX rated ⟨x⟩ II 3 GD c IIB 54° C X for limited use in Hazardous Environments.



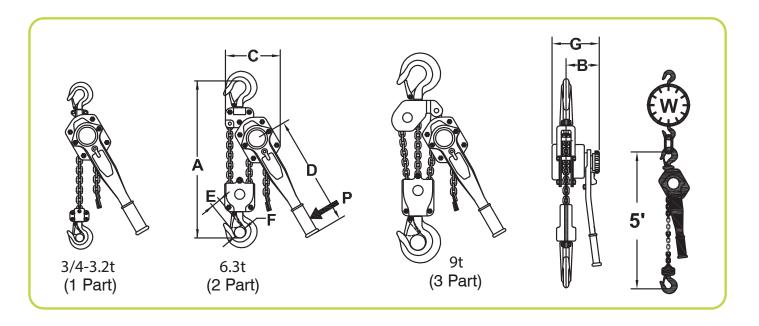
Horseshoe Shape Chain Guide











| Work | ing L | oad Lin | Specifications (Inches and pounds) | | | | | | | | | | | | | |
|---------------|-----------|---------------|---|-----|---------|-------|------------|-----|------|------|------|------|-----|-------------|--------------|----------------|
| Base Model | US Ton | Metric Ton | *Min. Load | | | | | | | | | | | Effort P | W (Lbs) / | W (1) (Lbs) |
| | | | Lbs | Kg | Chain | Parts | A " | В" | C" | D" | E" | F" | G" | (Lbs) | ft Lift | 5 ft Lift |
| LA008 | 3/4+ | 0.8 | 44 | 20 | C6X18Z | 1 | 13.4 | 3.9 | 5.2 | 10.5 | 1.02 | 0.98 | 6.2 | 47 | 0.54 | 14.9 |
| LA010 | 1+ | 1 | 44 | 20 | C6X18Z | 1 | 13.4 | 3.9 | 5.2 | 12.1 | 1.02 | 0.98 | 6.2 | 51 | 0.54 | 15.3 |
| LA016 | 1 ¾ | 1.6 | 70 | 32 | C7X21Z | 1 | 15.7 | 4.4 | 5.7 | 14 | 1.14 | 1.18 | 7.2 | 66 | 0.74 | 24.1 |
| LA020 | 2 1/4 | 2 | 88 | 40 | C8X24Z | 1 | 18.1 | 4.6 | 7.6 | 14 | 1.38 | 1.3 | 8.1 | 66 | 0.92 | 36.2 |
| LA025 | 2 ¾ | 2.5 | 110 | 50 | C9X27Z | 1 | 19.1 | 4.6 | 7.6 | 14 | 1.38 | 1.3 | 8.1 | 74 | 1.25 | 37.9 |
| LA032 | 3 ½ | 3.2 | 141 | 64 | C10X28Z | 1 | 20.5 | 4.8 | 7.8 | 16.5 | 1.46 | 1.42 | 8.3 | 72 | 1.50 | 44.8 |
| LA063 | 7 | 6.3 | 278 | 126 | C10X28Z | 2 | 25.2 | 4.8 | 9.1 | 16.5 | 1.69 | 1.69 | 8.3 | 74 | 3.00 | 66.3 |
| LA090 | 10 | 9 | 396 | 180 | C10X28Z | 3 | 28.7 | 4.8 | 13.3 | 16.5 | 1.85 | 1.73 | 8.3 | 76 | 4.50 | 110.6 |

- (1) Shipping weight can be estimated by adding approx. 15% to "W" hanging weight.
- * Minimum Load = Load required to activate the automatic load brake. The brake will stop a load even if the operator leaves the unit in free chain mode or in neutral. This is a similar reaction to a seatbelt.

Standard Lift = 5, 10, 15, and 20 ft. Custom lifts are available.

Option: V = Overload Protection, new design one-way operation that will lower any load.

- **L** = Self-Locking Hook option.
- **S** = Shipyard Hooks. Available for 1.6t & 3.2t only. Custom lifts

Fits into Standard Hook Block

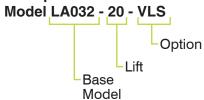




Shipyard Hook Option

Self-Locking Hook Option

How to Order, by descriptive model number Example:





Before using these products; read and follow instructions in the operator's manual. Never exceed capacity. Do not use for lifting people or loads over people.